Allan Gray Bond Fund



Fund managers: Sandy McGregor, Andrew Lapping Inception date: 1 October 2004 Class:

Fund description

The Fund invests in South African interest bearing securities. Securities include national government, parastatal, municipal, corporate bonds and money market instruments. The Fund price is sensitive to interest rate movements because of the long-term nature of the Fund's investments. The duration of the Fund may differ materially from the benchmark. The Fund is managed to comply with investment limits governing retirement funds.

ASISA unit trust category: Domestic - Fixed Interest - Bond

Fund objective and benchmark

The Fund aims to provide investors with a real return over the long-term and outperform the All Bond Index at no greater risk.

How we aim to achieve the Fund's objective

We formulate a view of the long-term inflation rate. This forecast together with an estimate of a reasonable real return requirement for bond investors is used to determine a fair value for the various bonds in the South African market. The assets in the fund are then optimised to give investors the highest returns based on the managers' fair value estimates.

Suitable for those investors who

- Seek a bond 'building block' for a diversified multi-asset class portfolio
- · Are looking for returns in excess of those provided by money market or cash investments
- Are prepared to accept more risk of capital depreciation than in a money market or cash investment

Minimum investment amounts

Minimum lump sum per investor account:	R20 000
Additional lump sum:	R500
Minimum debit order*:	R500

^{*}Only available to South African residents

Annual management fee

The annual management fee rate is dependent on the return of the Fund relative to its benchmark, the BEASSA Total Return All Bond Index (adjusted for fund expenses and cash flows) over a rolling one-year period. The fee hurdle (above which a fee greater than the minimum fee of 0.25% is charged) is performance equal to the benchmark. The manager's sharing rate is 25% of the outperformance of the benchmark over a rolling one-year period with a maximum fee of 0.75% (excl. VAT) per annum.

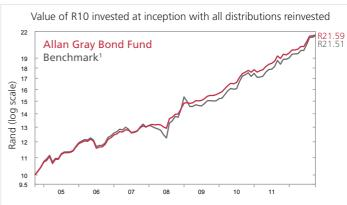
Fund information on 30 September 2012

Fund size:	R758m
Fund price:	R11.64
Number of holdings:	52
Fund duration (years):	4.57
Gross yield (before fees):	6.81%

Income distributions for the last 12 months

Actual payout, the Fund distributes quarterly	31 Dec	31 Mar	31 Jun	30 Sept
	2011	2012	2012	2012
Cents per unit	19.1141	20.1139	20.1759	19.7622

Performance net of all fees and expenses



% Returns	Fund	Benchmark ¹	CPI inflation ²			
Unannualised:						
Since inception	115.9	115.1	59.2			
Annualised:						
Since inception	10.1	10.0	6.0			
Latest 5 years	10.8	10.6	6.4			
Latest 3 years	11.7	12.7	4.6			
Latest 2 years	10.8	11.3	5.2			
Latest 1 year	13.8	17.0	5.0			
Year-to-date (unannualised)	10.4	13.1	3.6			
Risk measures (since inception)						
Maximum drawdown ³	-5.8	-8.4	n/a			
Percentage positive months ⁴	77.1	72.9	n/a			
Annualised monthly volatility ⁵	4.7	6.7	n/a			

- 1. All Bond Index (Source: I-Net Bridge), performance as calculated by Allan Gray as at 30 September 2012
- 2. This is based on the latest numbers published by I-Net Bridge as at 31 August 2012.
- 3. Maximum percentage decline over any period. The maximum drawdown occurred from 25 April 2006 to 26 June 2006 and maximum benchmark drawdown occurred from 15 January 2008 to 1 July 2008. Drawdown is calculated on the total return of the Fund/benchmark (i.e. including income).
- 4. The percentage of calendar months in which the Fund produced a positive monthly return since
- 5. The standard deviation of the Fund's monthly return. This is a measure of how much an investment's return varies from its average over time

Total expense ratio (TER)

The TER for the year ending 30 June 2012 is 0.51% and included in this is a performance fee of 0.19% and trading costs of 0%. The annual management fee rate for the three months ending 30 September 2012 was 0.29% (annualised). These figures are inclusive of VAT, where applicable. Fund returns are quoted after deduction of costs incurred within the Fund so the TER should not be deducted from Fund returns (refer to page 2 for further information).

Allan Gray Bond Fund



Fund manager quarterly commentary as at 30 September 2012

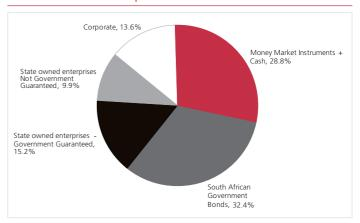
South African bond yields continue to be largely determined by foreign investment, which ebbs and flows as investors' views on the Euro debt crisis and US monetary policy evolve. Interest rates close to zero in developed economies make South African yields very attractive. However, the continuing stability of the rand is dependent on attracting foreign investment, which makes the currency vulnerable to unfavourable domestic

The parastatals Eskom and Transnet are now in a much stronger financial position and their funding requirements are putting fewer demands on the local savings pool. Credit demand is growing at a subdued pace. Accordingly, at present there is no major disequilibrium between domestic savings and credit demand.

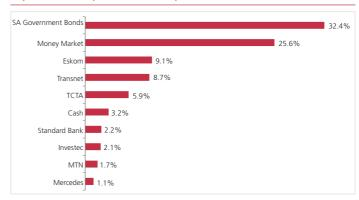
In July the SARB reacted to generally weak domestic business conditions by cutting interest rates by a further half a percent. Since then there has been a wave of industrial unrest and wage settlements which threaten price stability. Inflation risks are now on the upside.

In this environment we have continued to invest in high yielding long-dated bonds. However, given the potential vulnerability of the SA bond market, we are keeping the average duration of the portfolio significantly below the All Bond Index benchmark.

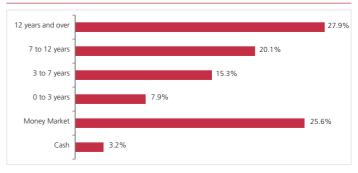
Fund allocation on 30 September 2012



Top 10 credit exposure on 30 September 2012



Maturity profile on 30 September 2012



Tel 0860 000 654 or +27 (0)21 415 2301 Fax 0860 000 655 or +27 (0)21 415 2492 info@allangray.co.za www.allangray.co.za

Disclaime

The Fund may be closed to new investments at any time in order to be managed in accordance with its mandate. Permissible deductions may include management fees, brokerage, STT, auditor's fees, bank charges and trustee fees. Unit trusts are traded at ruling prices and can engage in borrowing and scrip lending. The Fund may borrow up to 10% of the market value of the portfolio to bridge insufficient liquidity. Allan Gray Unit Trust Management (RF) Proprietary Limited ("the Company") is a member of the Association for Savings & Investment SA (ASISA). Allan Gray Proprietary Limited, an authorised financial services provider, is the appointed investment manager of the Company. The Company is incorporated and registered under the laws of South Africa and is supervised by the Financial Services Board. The Company has been approved by the Regulatory Authority of Botswana to market its unit trusts in Botswana, however it is not supervised or licensed in Botswana.

Compliance with Regulation 28

The Fund is managed to comply with Regulation 28 of the Pension Funds Act. Exposures in excess of the limits will be corrected immediately, except where due to a change in the fair value or characteristic of an asset, e.g market value fluctuations, in which case they will be corrected within a reasonable time period. Allan Gray Unit Trust Management (RF) Proprietary Limited does not monitor compliance by retirement funds with section 19(4) of the Pension Funds Act (item 6 of Table 1 to Regulation 28).

Unit trust prices are calculated on a net asset value basis, which is the total market value of all assets in the portfolio including any income accruals and less any permissible deductions from the portfolio divided by the number of units in issue. Forward pricing is used and Fund valuations take place at approximately 16:00 each business day. Purchase and redemption requests must be received by the manager by 14:00 each business day to receive that day's price.

Fees

A schedule of fees, charges and maximum commissions is available on request from the manager. Commission and incentives may be paid and if so, would be included in the overall costs.

*TERs are shown for class A units only

The Total Expense Ratio (TER) is the percentage of the fund's average assets under management that has been used to pay the fund's operating expenses over the past year. The TER includes the annual management fees that have been charged (both the fee at benchmark and any performance component charged), trading costs (including brokerage, STT, STRATE and insider trading levy), VAT and other expenses. Since unit trust expenses vary, the current TER cannot be used as an indication of future TERs. All Allan Gray performance figures are quoted after the deduction of costs incurred within the Fund so the TER is not a new cost. A higher TER ratio does not necessarily imply a poor return, nor does a low TER imply a good return. Instead, when investing, the investment objective of the Fund should be aligned with the investor's objective and compared against the performance of the Fund. TERs should then be used to evaluate whether the Fund performance offers value for money.

Performance

Collective Investment Schemes in Securities (unit trusts) are generally medium- to long-term investments. The value of units may go down as well as up and past performance is not necessarily a guide to the future. Performance figures are from Allan Gray Proprietary Limited and are for lump sum investments with income distributions reinvested.